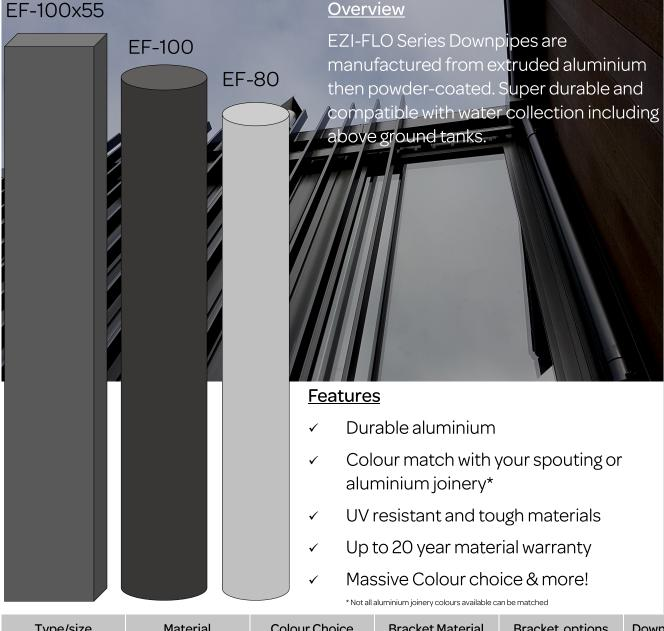




ZI-FLO SERIES-DOWNPIPES



Type/size	Material	Colour Choice	Bracket Material	Bracket options	Downpipe options
EF-100x55 100x55mm rectangle	1.9mm 6060 T5 aluminium	Over 50 powdercoat colours	Aluminium	Adjustable clamp	Large range of diecast fittings
EF-100 100mm Round	1.9mm 6060 T5 aluminium	Over 50 powdercoat colours	Diecast Aluminium	Adjustable clamp	Large range of diecast fittings
EF-80 80mm Round	1.6mm 6060 T5 aluminium	Over 50 powdercoat colours	Diecast Aluminium	Adjustable clamp	Large range of diecast fittings

Available from these Continuous Group Locations:

NORTHLAND | AUCKLAND | WAIKATO | BAY OF PLENTY
TARANAKI | GISBORNE | HAWKES BAY | MANAWATU | WELLINGTON
NELSON | MARLBOROUGH | WEST COAST | CANTERBURY | OTAGO | SOUTHLAND

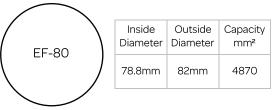


Continuous Group_®



Spouting Fascia Downpipes

PRODUCT SPECIFICATIONS					
ALUMINIUM	1.60-1.90mm 6060 T5 extruded aluminium				
Colour finish	Powdercoated. Listed colours available are: CG Range, Designer Range & Endurance Range colours. Visit: www.continuous.co.nz/finishes				
Bracket	Adjustable clamp -Diecast aluminium				
Maximum Bracket spacing	2400mm (It is recommended that brackets are placed with 400mm of bends, tees and drain connections)				
Recommended Fixings	Minimum Class 4 screw &/or rivet fasteners compatible with substrate and bracket material.				



EF-100 Inside Outside Capacity Diameter Diameter mm² 99mm 102.8mm 7694

FS-100x55	Inside Diameter		Capacity mm²
13-100,00	96.2x 51.2mm	100x 55mm	4925

IMPORTANT SET OUT REQUIREMENTS

All stormwater drains to be according to MRM code of practice section 5.4 and E1/AS1 section 3


Form series downpipes can be used for water collection and can be used where water tank head height is higher than top of drain. Sealed pressure coupling must be used in this circumstance

Timber fixing points for downpipe brackets should be installed when soft claddings are used (IE: Polystyrene with plaster)

Downpipe calculations for roof area, refer to MRM code of practice sections 5.4.1; 5.4.2; 5.7

EF-80 Round fittings



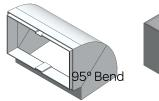


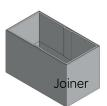




More downpipe fittings available on our website.

EF-100x55 Rectangle fittings





Scope of use

EZI-FLO SERIES-DOWNPIPES

Continuous Group Ezi-Flo Series downpipes are intended to collect and channel water that runs off a roof. It is intended that the metal downpipes be placed at the perimeter of the building (Positioned outside the building envelope).

NZBC Compliance

Test information available from Inex Metals, combined with past history of downpipe systems, Indicate, that provided the product use and maintenance is in line with the guidelines contained in the current literature,. Continuous Group Ezi-Flo Series downpipes can be expected to meet the performance criteria in clause E2 of the New Zealand building code.

Durability

All Products in the Ezi-Flo series are manufactured in Aluminium and are fit for purpose in environment zone B, C, D and E*
*In all cases, areas with high wind &/or salt &/or thermal/industrial atmospheric conditions may require specific engineering design (S.E.D)
Reference: Section 4, "Durability" from NZS3604:2011.

Maintenance

Continuous Group Ezi-Flo Series downpipes require regular maintenance to ensure the useful life of the products. Minimum maintenance interval of every 6 months <u>or</u> as often as needed to avoid build up of contaminants (dirt, salt, pollen etc.) on the downpipe surface. Simply spray and rinse with water and/or if necessary scrub with a soft nylon brush.

More information and specific maintenance products are available on our website www.continuous.co.nz/care-and-maintenance

Warranty

Environment zone B, C & D-20 year perforation warranty; 5 year paint warranty.

Environment zone E-15 year perforation warranty; 5 year paint warranty.

Full details and conditions of our comprehensive warranty can be found at www.continuous.co.nz/warranties